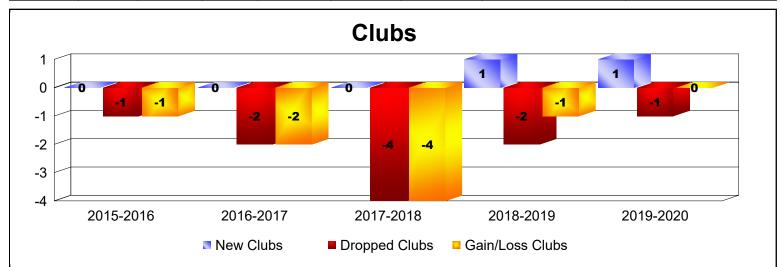
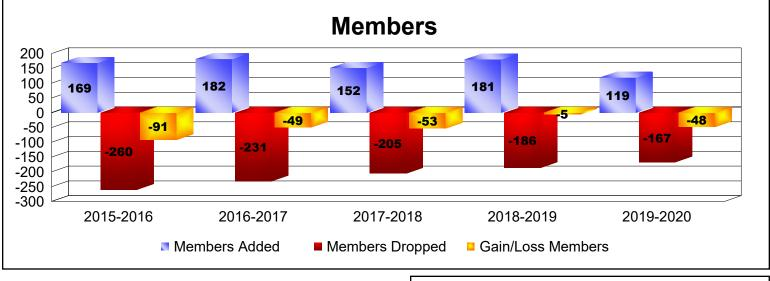
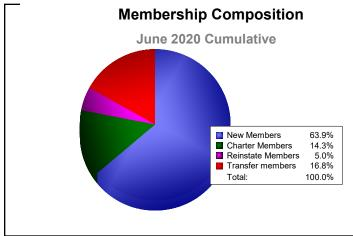
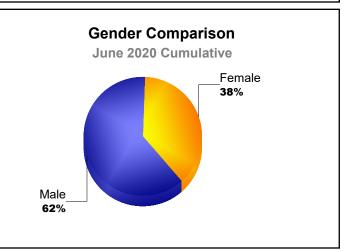
District 201Q2 AUSTRALIA

Year	New Clubs	Dropped Clubs	Gain/ Loss Clubs	New Members	Charter Members	Reinstate Members	Transfer Members	Total Member Added	Total Members Dropped	Gain/ Loss Members
2015-2016	0	-1	-1	137	2	10	20	169	-260	-91
2016-2017	0	-2	-2	156	4	7	15	182	-231	-49
2017-2018	0	-4	-4	131	2	2	17	152	-205	-53
2018-2019	1	-2	-1	130	27	8	16	181	-186	-5
2019-2020	1	-1	0	76	17	6	20	119	-167	-48
Average	0	-2	-2	126	10	7	18	161	-210	-49





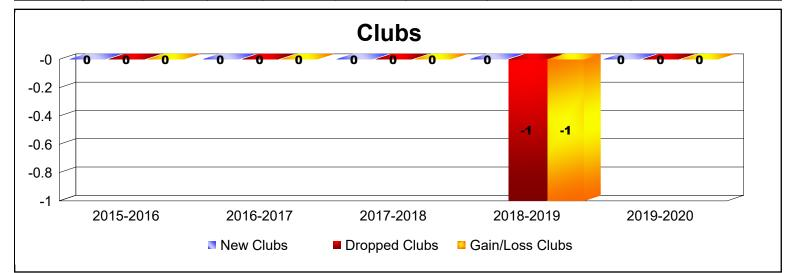


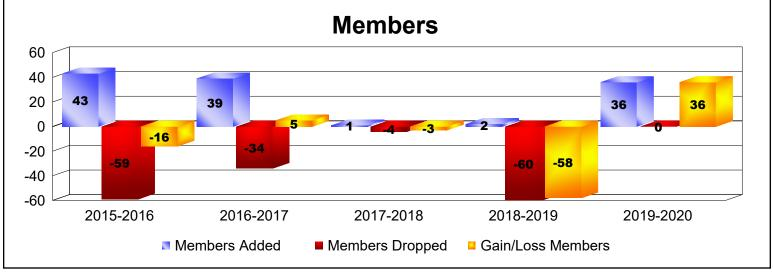


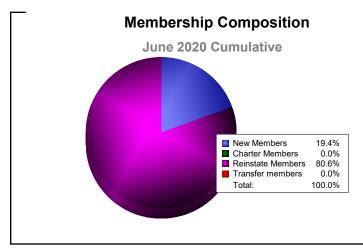
District 201Q2 PAPUA NEW GUINEA

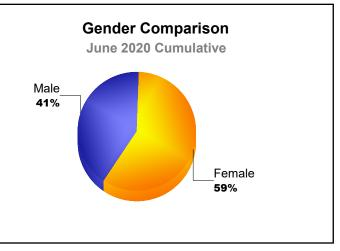
As of June 2020 Cumulative

Year	New Clubs	Dropped Clubs	Gain/ Loss Clubs	New Members	Charter Members	Reinstate Members	Transfer Members	Total Member Added	Total Members Dropped	Gain/ Loss Members
2015-2016	0	0	0	26	0	17	0	43	-59	-16
2016-2017	0	0	0	39	0	0	0	39	-34	5
2017-2018	0	0	0	1	0	0	0	1	-4	-3
2018-2019	0	-1	-1	1	0	0	1	2	-60	-58
2019-2020	0	0	0	7	0	29	0	36	0	36
Average	0	0	0	15	0	9	0	24	-31	-7









3:39:39AM